FACILITIES AND SERVICES AGREEMENT

` **`**

This Agreement made and entered into this 21st day of September, 2000, by and between **East Kentucky Power Cooperative, Inc.** ("EKPC"), a Kentucky corporation with its principal offices at 4775 Lexington Road, P. O. Box 707, Winchester, Kentucky 40392-0707 and **Tennessee Gas Pipeline Company** ("TGP"), a Delaware corporation with its principal offices at 1001 Louisiana Street, P. O. Box 2511, Houston, Texas 77252-2511. EKPC and TGP may also be referred to as "Party" or collectively as "Parties."

WITNESSETH:

WHEREAS, EKPC is a generation and transmission cooperative which supplies all of the electric power, energy and transmission requirements of its member distribution systems, and

WHEREAS, TGP desires to convert two of its pipeline compressor stations, Cranston and Saloma, to electric power, and

WHEREAS, those two compressor stations will be served electric power individually by two of EKPC's member distribution cooperatives ("MDCs"), Fleming Mason EC ("FMEC") and Taylor County RECC ("TCRECC"), pursuant to Special Industrial Power Agreements ("SIPAs"), and

WHEREAS, EKPC and TGP wish to define the rights and obligations of the PUBLIC SERVICE COMMISSION parties hereto in regard to certain transmission facilities that will be required to serve there EFFECTIVE subject compressor stations and services, to be provided by EKPC, in regard to the SEP 09 2001 SIPAs;

PURSUANT TO FOT KAR 5.011, South De (1) BY: Stophand Buy SECRETARY OF THE COMMISSION

NOW, THEREFORE, in consideration of mutual covenants, terms and conditions contained herein, the parties agree as follows:

1. <u>Term</u>. This agreement shall become effective on the 21st day of September, 2000, and will remain in effect for one year or until the SIPAs with Fleming-Mason EC and Taylor County RECC are both terminated, whichever is later.

2. <u>Facilities</u>. EKPC will construct, by the listed energization dates, the following facilities required for the service to the TGP pipeline compressor stations (the "Facilities"):

Saloma Tap – planned energization June 1, 2000 – estimated cost \$266,000 0.82 miles, 161kV, 556.5KCM, steel pole structures

Cranston Tap – planned energization December 1, 2000 – estimated cost \$3,041,727 12.5 miles, 138kV, 795 KCM, steel pole structures

3. Facilities Payment. EKPC will invoice TGP for the actual total costs of the Facilities which shall include labor and applicable labor overheads at 46%, materials, travel and transportation expenses, right-of-way acquisition and clearing expenses, permitting expenses, and environmental compliance expenses within 90 days following the energization of the Facilities. Within 30 days of receipt of invoice, TGP will pay in full such invoiced costs. Should TGP fail to make timely payment in accordance with this Section 3, EKPC shall be entitled to collect the amount due, together with interest, at a rate equal to one percent (1%) above the prime rate from time to time charged by Chase Manhattan N.A. If there are outstanding charges at the time the invoice must be sent, PUBLIC SERVICE COMMISSION EKPC and TGP will consult and develop a mutually agreeable settlement arrangement UCKY EFFECTIVE whereby TGP will reimburse EKPC for all remaining costs to complete the Facilities. SEP 09 2001 In the event that TGP fails to execute the SIPAs by October 1, 2000, or the 10 207 KAR 5:011, PURSUANE

Kentucky Public Service Commission (the "PSC") fails to approve the SIPAs on terms (1) BY: Display BUI SECRETARY OF THE COMMISSION

that are acceptable to EKPC, the MDCs and TGP, or EKPC is prevented from completing the Facilities due to a denial of necessary permits, EKPC will cease any further construction of the Facilities and will calculate its unrecoverable costs incurred to that time, and TGP agrees to pay such costs within 30 days of the receipt of EKPC's invoice.

4. <u>Facilities Taxes, Operation and Maintenance Charges</u>. TGP will pay a monthly fixed charge to recover taxes and routine operation and maintenance charges as outlined in the Special Industrial Power Agreements between TGP and FMEC and TCRECC. In addition, TGP will pay for EKPC's actual cost for restoration of the lines following major damage for any reason, except for EKPC negligence. Major damage will be defined as single incidents costing more than \$50,000 to repair.

5. <u>Increase in Capacity</u>. Any increase in the maximum demand in either of the SIPAs, requires EKPC's prior approval. Such approval will not be unreasonably withheld. EKPC reserves the right of approval for increases in contract demand to allow EKPC to evaluate the impact of proposed demand increases on its transmission system, the availability of power to serve the increased demand, the need for additional facilities, and the appropriateness of the rates then in effect under the SIPAs when applied to the increase in demand proposed.

In the event that EKPC desires to serve other customer load from the Cranston or Saloma Tap Lines, TGP shall have the right of first refusal of that increment of capacity for additional service to its loads at Cranston or Saloma. This concession is made since PUBLIC SERVICE COMMISSION TGP is paying for the cost of the Facilities. EKPC will notify TGP of its need For SUBCIC KY EFFECTIVE capacity, and TGP will have 90 days to notify EKPC of its election to use the capacity so SEP 0.9 2001 identified. Appropriate Amendments to the SIPAs will be made to increase the minimum PURSUANT to 1007 KAR 5.011.

> BY: Stephand BU SECRETARY OF THE COMMISSION

(1)

Billing Demand and the maximum demands to reflect the increase in capacity reserved for TGP use.

6. <u>Right of Access</u>. Duly authorized representatives of EKPC shall be permitted to enter TGP's premises at all reasonable times in order to carry out the provisions of the SIPAs on behalf of the MDCs. EKPC shall notify TGP's Area Operations Manager at least 48 hours prior to commencement of any work to be performed under the terms of this agreement. In the case of emergencies, EKPC shall use reasonable efforts under the circumstances to notify TGP prior to any emergency construction or maintenance. EKPC shall indemnify, defend and hold harmless TGP, its affiliates and subsidiaries from and against any and all liabilities, claims and causes of action for personal injury, death or property damage occurring on or to such property as a result of EKPC's entry onto TGP's premises. EKPC agrees to comply fully with all rules, regulations and instructions issued by TGP regarding the actions of EKPC while upon, entering or leaving the premises of TGP.

7. <u>Right of Removal</u>. Any and all equipment, apparatus, devices or facilities placed or installed, or caused to be placed or installed, by either of the parties hereto on or in the premises of the other party shall be and remain the property of the party owning and installing such equipment, apparatus, devices or facilities regardless of the mode or manner of annexation or attachment to real property of the other. Upon the termination of this Agreement the owner thereof shall remove its facilities in accordance with the PUBLIC SERVICE COMMISSION OF KENTUCKY Electric Transmission Line Easement for the respective site.

8. <u>Right to Audit</u>. TGP shall have the right, upon 30 days' advance set information 0.007 KAR 5:011.

paid by TGP. EKPC shall fully cooperate with any audit(s) which shall be conducted at reasonable times during EKPC business hours, and shall maintain all records necessary for such audit(s) for two (2) years. Following any audit adjustments, the Party providing the adjustment shall provide the other Party the information used to calculate any such adjustment(s). Amounts determined due by the audit will be billed promptly and are due thirty (30) days from the receipt of the invoice.

9. <u>Notices</u>. Any written notice, demand or request required or authorized under this Agreement shall be deemed properly given to or served on EKPC if mailed to:

Contractual Issues Vice President, Power Delivery East Kentucky Power Cooperative, Inc. P. O. Box 707 Winchester, KY 40392-0707.

24 Hour Emergency/Operational Notice (BY TELEPHONE) EKPC System Operator (859) 744-4864, Ext. 300

Any such notice, demand or request shall be deemed properly given or served on TGP if

mailed to:

. مرد که

Contractual Issues

Tennessee Gas Pipeline Company P. O. Box 2511 Houston, TX 77252-2511 Attn: Director of Planning and Gas Control

24 Hour Emergency/Operational Notice (BY TELEPHONE)

TGP Area Operations Manager (270) 465-6641 Ext. 2022 PUBLIC SERVICE COMMISSION OF KENTUCKY EFFECTIVE

SEP 09 2001

PURSUANT TO 307 KAR 5:011, COMMON 9 (1) BY: Stophing Buy SECRETARY OF THE COMMISSION

Each party shall have the right to change the person to whom, or the location where the notices are to be given or served by notifying the other party, in writing, of such change.

10. <u>Successors in Interest</u>. The terms and conditions of this Agreement shall inure to and be binding upon the parties, together with their respective successors in interest. Neither party may assign this Agreement to any other party without the express written consent of the other party, except that EKPC may assign the Agreement to the Rural Utilities Service ("RUS") and/or any other lenders to EKPC without such consent.

11. Force Majeure. The obligations of either party to this Agreement shall be suspended during the continuance of any occurrence, beyond the affected party's control (a "force majeure"), which wholly or partially prevents the affected party from fulfilling such obligations, provided that the affected party gives notice to the other party of the reasons for its inability to perform within a reasonable time from such occurrence, is diligently seeking to cure said force majeure, and gives notice to the other party within a reasonable time of such cure. As used in this section, the term force majeure shall include, but is not limited to: acts of God; strikes; wars; acts of a public enemy; riots; storms; floods; civil disturbances; explosions; failures of machinery or equipment; denial of necessary permits from the U.S. Forest Service; civil actions by individuals or groups opposing the project; or actions of federal, state or local governmental authorities, which are not reasonably within the control of the party claiming relief.

Notwithstanding the above provisions, no event of force majeure shall the effective TGP of the obligation to pay charges pursuant to Section 3 above.

SEP 09 2001

PURSUANT TO SOT KAR 5.011. BY Styphand Bud SECHETARY OF THE COMMISSION

12. <u>Approvals</u>. The obligations of the Parties are contingent on the receipt of any necessary approvals of this Agreement by the RUS, any other lenders to EKPC, and the PSC.

13. <u>Modifications</u>. Any future revisions or modifications of this Agreement shall require any necessary regulatory approvals by the RUS, any other lenders to EKPC, and the PSC.

IN WITNESS WHEREOF, the parties have caused this Agreement to be executed, in six original counterparts, by their respective officers, thereunto duly authorized, as of the day and year first above written.

ATTEST:

ATTEST:

Inni

Title: Senior Corporate Counsel

TENNESSEE GAS PIPELINE COMPANY

By: Title: PRESIDENT VICE

EAST KENTUCKY POWER COOPERATIVE, INC.

By

Title: Vice President, Power Delivery

PUBLIC SERVICE COMMISSION OF KENTUCKY EFFECTIVE

SEP 09 2001

PURSUANT TO 807 KAR 5.011, 860 (1)Stephand Buy BY:_ SECRETARY OF THE COMMISSION

Example of Energy Charge for One-Hour Increments

-Peak Period:	Scheduled (MW)	Low Band (MW)	High Band (MW)	Actual (MW)	Cinergy Index (\$/MWh)	EKPC Incrementai Cost (\$/MWh)	Dump Energy Cost (\$/MWh)	Billing \$\$
1. Within the Band	10	8	12	11				
Billing Amount = Dump Energy Credit = Excess Energy Charge =	11 0 =0				22	100	9	242 0 0
Total								242
2. Outside the Band (High)	10	8	12	13				
Billing Amount = Dump Energy Credit = Excess Energy Charge =	12 0 =1				22	100	9	264 0 100
Total								364
3. Outside the Band (Low)	10	8	12	6				
Billing Amount = Dump Energy Credit = Excess Energy Charge =	8 (2) 				22	100	9	176 (18) 0
Total								158
Off-Peak Period:	Scheduled (MW)	Low Band (MW)	High Band (MW)	Actual (MW)	Cinergy Index (\$/MWh)	EKPC Incremental Cost (\$/MWh)	Dump Energy Cost (\$/MWh)	Billing \$\$
1. Within the Band	10	8	12	11				
Billing Amount = Dump Energy Credit = Excess Energy Charge =	11 0 - 0					18 100	* 9	198 0 0
Total								198
2. Outside the Band (High)	10	8	12	13				
Billing Amount = Dump Energy Credit = Excess Energy Charge =	12 0 • 1					18 100	* 9	216 0 100
Total								316
 Outside the Band (Low) Billing Amount = Dump Energy Credit = Excess Energy Charge = 	8 (2) 0	8	12	6		O	ERVICE COM F KENTUCKY EFFECTIVE 9 P 09 20	, 144 (18)
Total	 includes includes 	cremental c	ost plus \$3	3 /MWh .		PURSUAN BY: <u>Skp</u>	T 10 807 KA 97702)18 (1)	126 R 5.011,

COST SUPPORT FOR TRANSMISSION RATE FOR TENNESSEE GAS PIPELINE

٠

KEY DATA]		(WS) Allocation						
WAGE AND SALARY ALLOC.	Form 1 Page	Total	%		Form 1 Page	Total	Less Fuel	Less Pur.Pow	Total
Production	354	16,968,812	0.71675	Total O&M	320-323	271,662,757	100,704,920	96,568,633	74,389,204
Transmission - Total Looped Service	354	5,433,690 5,093,430	0.21514	Cash Working Capital			1/8 of Total		9,298,651
Radial Service Distribution Services	354 354	340.260 712,858 559,420	0.01437 0.03011 0.02363						
Total Wages & Salaries		23,674,780	1.00000						
TRANSMISSION EXPENSES			(TP)	RETURN		\$	%	Cost	Weighted
Total Transmission Plant Radial Transmission Plant	206	202,655,171 12,690,342	1.00000 0.06262	Long Term Debt Equity		714,225,328 53,992,785	0.9297 0.0703	0.060524 0.120094	0.056270 0.008441
Looped Transmission Plant		189,964,829	0.93738			768,218,113	1.0000		0.064711

8Y PURSUANT VO 207 KAR 5:011, SCOTTER (1) SECRETARY OF THE COMMISSION SEP 09 2001

PUBLIC SERVICE COMMISSION OF KENTUCKY EFFECTIVE

COST SUPPORT FOR TRANSMISSION RATE FOR TENNESSEE GAS PIPELINE

GROSS PLANT Production Transmission - Looped Transmission - Radial	206-207				Looped	Radial		
Production Transmission - Looped	206-207							
Production Transmission - Looped	206-207							
ransmission - Looped		608,241,990	DA	608,241,990				
•	206-207	189,964,829	ΤP		189,964,829			
	206-207	12,690,342	TP			12,690,342		
Distribution	206-207	61,833,941	DA				61,833,941	
General Plant	206-207	31,419,278	<u>ws</u>	22,519,653	6,759,594	451,565	946,048	742,41
Fotal		904,150,380		630,761,643	196,724,423	13,141,907	62,779,989	742,418
Bross Plant Allocation % - (GP)		1.0000		0.6976	0.2176	0.0145	0.0694	0.0008
ACCUMULATED DEPREC.								
Production	219	328,653,420	DA	328,653,420				
Fransmission - Looped	219	69,592,013	TP		69,592,013			
Transmission - Radial	219	4,649,000	TP			4,649,000		
Distribution	219	12,813,968	DA				12,813,968	
General Plant	219	16,341,948	ws _	11,713,031	3,515,833	234,870	492,063	386,15
TOTAL		432,050,349	_	340,366,451	73,107,846	4,883,870	13,306,031	386,150
NET PLANT IN SERVICE		472,100,031	<u> </u>	290,395,191	123,616,577	8,258,037	49,473,958	356,268
Net Plant Allocation % (NP)		1.0000		0.6151	0.2618	0.0175	0.1048	0.0008
LAND HELD FOR FUTURE USE	214	80,428			75,392	5,036		
WORKING CAPITAL		9,298,651	ОМ	7,263,011	1,209,245	138,798	223,759	463,837
Materials & Supplies - Total	227	20,866,369						
Materials & Supplies - Direct	227	20,401,498	DA/TP	13,470,431	6.497,041	434.026		
Materials Supplies - Allocated	227	464,871	GP	324,308	101,146	6,757	32,278	38
Prepayments 5	110	479,512	WS	343,688	103,163	6,892	14,438	11,33
	227	16,020,230	<u>DA</u>	16,020,230				
		46,664,762		37,421,668	7,910,596	586,472	270,476	475,54
		518,845,221		327,816,860	131,602,564	8,849,546	49,744,434	831,81
ATE BASE Allo Con % - (RR)		1.0000		0.6318	0.2536	0.0171	0.0959	0.001

.

Page 2 of 5

EXPENSES		Total		Production	Transmi	ssion	Distribution	Service
OPERATIONS & MAINTENANCE		<u></u>	-		Looped	Radial		
	321	241,706,053	DA	241,706,053				
Transmission - Total	321	13,450,926						
Looped Service	•_ ·	12,608,624	TP		12,608,624			
Radial Service		842,302	DA			842,302		
Distribution	323	1,287,864	DA				1,287,864	
Services	323	3,061,035	DA					3,061,03
Subtotal		259,505,878		241,706,053	12,608,624	842,302	1,287,864	3,061,03
ess Transmission Lease Exp	321	457,654			457,654			
Admin & General	324	11,620,993	WS	8,329,304	2,500,159	167,020	349,913	274,59
Less Industry AssociationDues	335	1,530,369	WS	1,096,886	329,246	21,995	46,080	36,16
Less Account 565	321	5,720,003	DA		5,720,003	<u></u>		
Total O&M		263,418,845		248,938,471	8,601,880	987,327	1,591,697	3,299,47
				0.78108	0.13005	0.01493	0.02406	0.0498
O&M Alloc. % (No fuel or Pur. Powe	e(.) - (Om)			011 01 00		-		
DEPRECIATION			DA	36.688.526				
Production	336	36,688,526	DA	30,000,320				
Transmission - Total	336	5,175,805	TP		4,851,694			
Looped Service		4,851,694	TP		4,001,004	324,111		
Radial Service		324,111	DA			02.1111	1,566,625	
Distribution	336	1,566,625 2,138,555	WS	1,532,801	460.092	30,736	64,393	50,53
General Plant	336		VV3		5,311,786	354,847	1,631,018	50,53
TOTAL DERECIATION		45,569,511		38,221,327	5,511,700	004,047		
OTHER TAXES							07.044	50.0
Payroll	262-263	2,256,399	WS	1,617,266	485,445	32,430	67,941 268 544	53,3 ⁻ 1,9
Contra a set o	262-263	2,562,550	NP	1,576,260	670,988	44,824	268,544	1,9
Total Ottom Taxes		4,818,949		3,193,525	1,156,434	77,254	336,485	55.2
	0.064711	33,574,954	RB	21,213,332	8,516,124	572,662	3,219,008	53,8
REVENUE REQUIREMENTS		347,382,259		311,566,656	23,586,224	1,992,090	6,778,208	3,459,0
2001 PHAR 5:011.						<u></u>		
				Page 3 of 5				

ļ

TGP-TransRateSupt

Auachment 3

COST SUPPORT FOR TRANSMISSION RATE FOR TENNESSEE GAS PIPELINE

SROSS REVENUE REQUIRMENTS	3	23.586.224
REVENUE CREDITS		
Account 447	505,304	473,662
Account 446	2,191,355	2,054,132
Total Revenue Credits		2,527,793
NET REVENUE REQUIREMENTS	21,058,431	
DIVISOR FOR POINT TO POINT SI	ERVICE	
Average of 12 Coincident Peaks		1,519,750
Plus 12 CP for NonSystem Loads n	ot in Systgem CP	60,000
Divisor		1,579,750
Annual Cost - \$/kW		\$ 13.33
Monthly Cost -/kW		\$ 1.11

SEP 09 2001 PURSUANT TO BOT KAR 5:011, CONTROL (1) BY: STORETARY OF THE COMMISSION

)

PUBLIC SERVICE COMMISSION OF KENTUCKY EFFECTIVE

EAST KENTUCKY POWER COOPERATIVE, INC.

WHOLESALE TRANSMISSION RATES

MONTHLY - DOLLARS PER kW

DESCRIPTION	RATE
Scheduling, Control & Dispatch	0.089
VAR Support	0.040
Load Following	0.128
Spinning Reserve	0.128
Supplemental Reserve	0.257
Total	\$0.642

PUBLIC SERVICE COMMISSION OF KENTUCKY EFFECTIVE

SEP 09 2001

PURSUANT TO 807 KAR 5:011, CECTION 9 (1) BY: Stephane But SECRETARY OF THE COMMISSION

Page 5 of 5



EAST KENTUCKY POWER COOPERATIVE, INC. 4775 LEXINGTON ROAD P.O. BOX 707 WINCHESTER, KENTUCKY 40392-0707 TEL. (859)744-4812 FAX. (859)744-6008

,

.

BILLED TO: Tennessee Gas Pipeline Company Attn Director of Planning and Gas Control P O Box 2511 Houston, TX 77252-2511

INVOICE NUMBER 031170

INVOICE DATE Customer #M10108 04/09/01

QUANTITY	DESCRIPTION	UNIT PRICE	AMOUNT
			274,872.98
	One time facilities charge for reimbursement of cost to construct a radial 161 kV line from TGP's 161 kV distribution substation to		214,012.90
	EKPC's transmission system (Saloma Tap) as per contract		
_			
	e-males Compa 6/22/01		
	PAYMENT DUE WITHIN 30 DAYS OF RECEIPT OF INVOICE	PUBLIC SERVIC	TUCKY
	QUESTIONS REGARDING THIS INVOICE SHOULD BE DIRECTED	FFFE	TIVE
	TO DONNA WALTERS AT EXT 413 OR HER E-MAIL ADDRESS: DONNAW@EKPC.COM	SEP 0	9 2001
`	TOTAL AMOUNT THIS INVOICE	PURSUA	207 KAR\$3:04872.98
		BY: Stichun	BU

thru: 12/31/00

<u>Saloma Tap</u>

The 161 kV line (RU- 0.82 miles) and line switches (W100-1005 & W100-1015) were connected to EKP transmission system on 5/3/2000 at 9:34 EST (or 10/2/00 at 3:46 pm EST).

<u>W.O.#</u>	<u>Total \$\$</u>		
4813	111,606.34	Constr.	(planted 8/31/00)
4814	29,641.55	Engr	(planted 8/31/00)
4815	35,066.60	R/W	(planted 8/31/00)
523X	86,567.18	Contr.	(planted 8/31/00)
	262,881.67	-	
21027	11,575.99	Contr.	
	274,457.66	-	
21027 (dec.)	415.32		on wo 1/16/2001 11,991.31
transp.corr.	274,872.98	billed to	o TGP

Tennessee Gas Pipeline Inc.

Customer # = M10108

PUBLIC SERVICE COMMISSION OF KENTUCKY EFFECTIVE

SEP 09 2001

PURSUANT TO 207 KAR 5:011, CENTER OF (1) BY: STOPLING BUL STOPLIARY OF THE OCMMISSION

		Rect. 9/3/99
MAJOR CONSTRUCTION	N PROJECT ESTIMATE	PROJECT #
VAME AND TYPE OF FACILITY:	WORK ORDERS:	
Granston 138KY Tap	Site Acq./ RW: <u>4704</u>	
/	Engineering: 4705	
Project Description: Construct. 12. 45 Miles Standard	Construction: 4706	
Project Description: <u>Construct</u> , 12, 65 Miles Standard RUS 161 KV Line W/795 KCM ACSR Consuctor \$ <u>1/16 H.S. Steel OHGW</u>	Other:	
Mileage/Acreage/Voltage: 12.65 Miles, I38Kr	·	
County: Flaming - Rowan		
Funding: Kennel Funds TK	CONTRACTS:	
Estimated Starling Date:		
Estimated Completion Date:	<u> </u>	

and an international statements of the second statement of the second statement of the second statement of the

ESTIMATED COSTS TO BE APPROVED:

		ENGINEERING - CONSTRUCTION CONTRACT OR FORCE ACCOUNT CONTRACT OR FORCE ACCOUNT						
	Site ACQ./ R/W	Design & Draiting	Survey	Envir	Const	Inspection	Communications	Metering
Matr/Equip 1. (See Back)	\$ XXXXXXXXXX	\$ XXXXXXXXXX	\$ XXXXXXXXXX	\$ XXXXXXXXX	\$ 1;015,000.00	\$ XXXXXXXXXXX	\$	\$
2. Company Labor	20,240.00	56,925.00	6325.00	7000.00	2,500.00	23,400.00		
0.H, CHG. (<u>****</u> * of Line 2)	9,510.00	24,18400	2,915.00	3,720,00	1,150.00	10,764.00		
4. Site acq/R/W	233,722,00	xxxxxxxx	xxxxxxx	xxxxxxx	xxxxxxx	xxxxxxxx		XXXXXXXXX
5. R/W Clearing	XXXXXXXXX	XXXXXXXX	xxxxxxxx	xxxxxxx	253,000.00	xxxxxxxx	xxxxxxxx	xxxxxxx
6. Travel Expense	6,325.00	500.00	3,375,00	500.00	500.00	4,500.00		
7. Transp. Cost	3,800.00	600.00	600.00	500.00	1500.00	2,800.00		
8. Other	4325.00							
9. Contract Labor	XXXXXXXXX		63,250.00	10,000.00	1265000,00	xxxxxxxx		XXXXXXXX
10. Total Cost of Work	\$ 279,722,00	\$ 84,211.00	\$16,460.00	\$ 21,220.00	2,538,650.00	\$1,464.00	\$	\$

11. LESS: Salvage

12. TOTAL PROJECT COST: \$ 3,041, 727

SUPPLY INFORMATION REQUESTED ON BACK OF FORM

TITLE PROCURED BY:	<u></u>
Date:	
RELEASED TO:	
BY:	
	<u></u>

\$_

Prepared By: Edwin D. Mayor 8/17/99 OF KENTUCKY
Checked: Dominic Ballard 8-17-99 EFFECTIVE
Accounting Approved: ton Miller dy 9/7/95 SEP 09 2001
Operations Approved:
Engineering Approved: And Auto Manue 2390 RSUANT 10 807 KAR 5.011,
Manager Approved: Key mi Vala 9/22/99 Contraction Bills
SECRETARY OF THE COMMISSION

FORM NO. 1089-172

Cranston 138 KV TAP. 960,100.00 1. Materials See Breakdown (SteliPolos) 2-Way Switch \$1,013,000.00 12.65 2. RIN Procurement Labor @ 16000 Mile 20,240.00-O. H. Charge 46 % of Lin= 3. 9,310.00 RIN Acquisition @ 350 per ft. Per spencer 233,722,00 4. 6. Travel Expense - @ 5000 per Mile 6,325.00-- @ 300 00 7. Transp Cost Mile per 3,800,00 File Easements , Logal Expense 505 Mile 6,325.00 8. Other-10. Total R/W Cost 279,722.00 2. Design F Drafting Labor 12.65 miles @ 4,500 per mile 56,925.00 3. O.H. Charge 46% of Line 26186.00 Travel Expense 12.65 Miles 500.00 7. Transp. Cost 12.65 Miles 600.00 10. Total Cost Design "Drafting 84211.00 2. Survey Lighor - @ 500 per Mile 6,325.00 3. Q H. Charge 46 % of Line 2 2,910.00 Trquel Expense 5 Weeks- 3 Mon @ 6750 per wk. 3,375.00 6. 7. Transp. Cost- 3000 Miles @ 20 + per mile 600.00 9 Contract Labor 12.65 Miles @ 5000 per mile 63,250.00 76,460.00 10. Total Cost of Survey PUBLIC SERVICE COMMISSION R. Company Labor Environmental Estimated FEECTIVE 7000.00 3. 0. H. Charge 46 70 of Line 2 SEP 09 200; 3,220,00 500.00 6. Travel Expense PURSUAN BORETARY DE TUT DOMMISSION

2. 7. Transp. Cost 100.00 9. Contract Work 10,000.00 10. Total Cost of Environmental 21,220.00 2. Construction Labor (Switching, Connections & Scho) 2,500.00 of Line 1,150.00 46% 3. H. Charge \mathcal{Z} 12.65 Miles @ 4ª Units Per Mile @ 5000 Unit 253,000.00 Clearing Expense 500.00 <u>6.</u> Trquel 1,500,00 7. Transp. Cost per mile Contract & abor-12, 65 Miles @ 100,000 1,265,000,00 <u>8,</u> #2,538,650.00 Total Cost Construction 10. 2, Inspection, Liquor Ź Construction (G 180 p 14,400.00 80 Days per day 50 Days RIW Clearing @ 180 per 9,000.00 day Total 23,400.00 10,764.00 3. O.H. Charge 46% of Line 30 Days @ 50 per day 4000.00 6. Travel Expense-50 Days B 10 per day 5.00,00 11 4,500,00-Total 7. Transp. Cost. ¢, 1600.00 8000 Miles 3 20 ¢ per mile Miles @ 30\$ per mile 1,200.00 4.000 \$ 2,000.00 PUBLIC SERVICE COMMISSION OF KENTUCKY EFFECTIVE Total Cost Inspection 41,464.00 10. SEP 09 2001 PURSUANT TO DO7 KAR 5:011 مېرىندونې. د د د 9(1) BY: Skorani BU SECRETARY OF THE COMMISSION

TENNESSEE GAS PIPELINE COMPANY DETERMINATION TAXES, INSURANCE AND O&M COSTS

	Salo	ma	Cranston
Investment	\$	260,000	\$ 3,075,000
Tax & Ins Rate	<u></u>	0.558%	0.558%
Annual T & I	\$	1,450.80	\$ 17,158.50
O&M/Mile of Line/yr	\$	2,957.00	\$ 2,957.00
Miles of Line		0.7	12.8
Annual O&M	\$	2,069.90	\$ 37,849.60
Total Annual O&M - T&I	\$	3,520.70	\$ 55,008.10
Monthly O&M - T&I	\$	293	\$ 4,584

\$

PUBLIC SERVICE COMMISSION OF KENTUCKY EFFECTIVE

SEP 09 2001

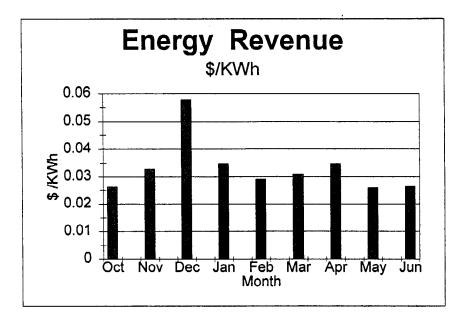
PURSUANT TO 807 KAR 5.011, SECTION 9 (1) BY: Stephend Buy SECRETARY OF THE COMMISSION

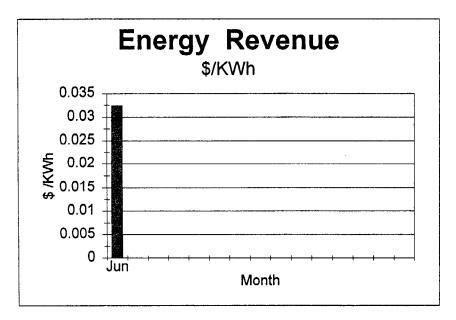
Attachment 5


EKPC's Energy Charge Revenue

Taylor RECC

Month	КМН	Energy \$	\$/ KWh
Oct	111,644	2,936	0.026298
Νον	206,488	6,773	0.032801
Dec	237,248	13,726	0.057855
Jan	5,285,937	183,885	0.034788
Feb	6,235,628	181,502	0.029107
Mar	2,759,998	85,042	0.030812
Apr	235,445	8,166	0.034683
Мау	201,290	5,221	0.025938
Jun	7,172,848	189,346	0.026398
	22,446,526	676,597	0.030143







)				c	Comparison		g-Ma see Gas I al Contrac)				
		Contract	Astual	\$\$ Demand		Billed		<u>Schedule LIS 4 (500-4</u> Energy Customer 1			Special Contract Wholesale Actual	Retail	+ Total Billed	Diff
	Schedule	Contract KW	Actual KW	5.39	KWH	Kwh	En-Rate		\$\$		Billed	Adder	TGP	
Jun	LIS 4	500	461	2,695	12,502	200,000	0.03087	6,174	535	9,404	5,807	23,650	29,457	(20,053)
				\$\$		Dille 4		Schedule LIS 1 (1000-4999)			Special Contract Wholesale	D _4-11	* Total	5.77
	Schedule	Contract KW	Actual KW	Demand 7.82	кwн	Billed Kwh	En-Rate	Energy \$\$	Customer \$\$	Total	Actual Billed	Retail Adder	Billed TGP	Diff
Jun	LIS 1	1,000	461	7,820	12,502	12,502	0.02904	363	535	8,718	5,807	23,650	29,457	(20,739)

* Total excludes Sales and School tax.

SEP 09 2001 PURSUANT TO BOT KAR 5:011, SECTION 0 (1) BY: Stephenic Build

PUBLIC SERVICE COMMISSION OF KENTUCKY EFFECTIVE

Taylor Co. Tennessee Gas Pipeline Comparison of Special Contract to Tariff rate C1 & C3

							Schedule C1-C3						Special Contract Wholesale		• Total	
		Schedule	Contract KW	Actual KW	\$\$ Demand 5.39	күн	Billed Kwh	En-Rate	Energy \$\$	Customer \$\$	Total		Actual Billed	Retail Adder	Billed TGP	Diff
	Oct	C1	500	436	2,320	111,644	200,000	0.02862	5,724	1,069	9,113		4,166	11,350	15,516	(6,403)
	Nov	C1	500	433	2,320	206,488	206,488	0.02862	5,910	1,069	9,299		8,160	11,350	19,510	(10,211)
	Dec	C1	809	809	3,754	237,248	323,600	0.02862	9,261	1,069	14,084		15,847	11,350	27,197	(13,113)
	Jan	C3	12,073	12,073	56,019	5,285,937	5,285,937	0.02262	119,568	2,980	178,567		198,971	11,350	210,321	(31,754)
	Feb	C3	12,873	12,873	59,731	6,235,628	6,235,628	0.02262	141,050	2,980	203,761		204,857	11,350	216,207	(12,446)
	Mar	C3	12,947	12,947	60,074	2,759,998	5,178,800	0.02262	117,144	2,980	180,199		116,658	11,350	128,008	52,191
	Apr	C3	12,947	12,000	60,074	235,445	5,178,800	0.02262	117,144	2,980	180,199		29,841	11,350	41,191	139,008
	May	C3	12,947	12,000	60,074	201,290	5,178,800	0.02262	117,144	2,980	180,199		26,833	11,350	38,183	142,016
	Jun	C3	13,530	13,530	62,779	7,172,848	7,172,848	0.02262	162,250	2,980	228,009		226,090	11,350	237,440	(9,431)
Total			79,126	77,101	367,145	22,446,526	34,960,901		795,196	21,087	1,183,428		831,423	102,150	933,573	249,855

* Total excludes Sales and School tax.

PUBLIC SERVICE COMMISSION OF KENTUCKY EFFECTIVE PURSUANT TO SOT KAR 5.011. SEP 09 2001 NOISSIAN

BY STREAM